



## Anti-Drug Abuse Council (ADAC) Performance Audit

DILG-DDB Joint Memorandum Circular No. 2018-01 dated May 21, 2018 with subject "Implementing Guidelines on the Functionality and Effectiveness of Local Anti-Drug Abuse Councils" was issued to provide the details and procedure for the implementation of the functionality audit for local antidrug abuse councils in all local government units. The purpose of the conduct of the audit is to ensure the functionality and set the minimum standards for ADACs considering their critical role in the fight against illegal drugs and in the proper monitoring of drug-related incidents and personalities.

The BADAC Functionality Audit provides the standards and processes in monitoring and ensuring the compliance of the BADACs with the key functionality indicators. (DILG-MC 2018-135)



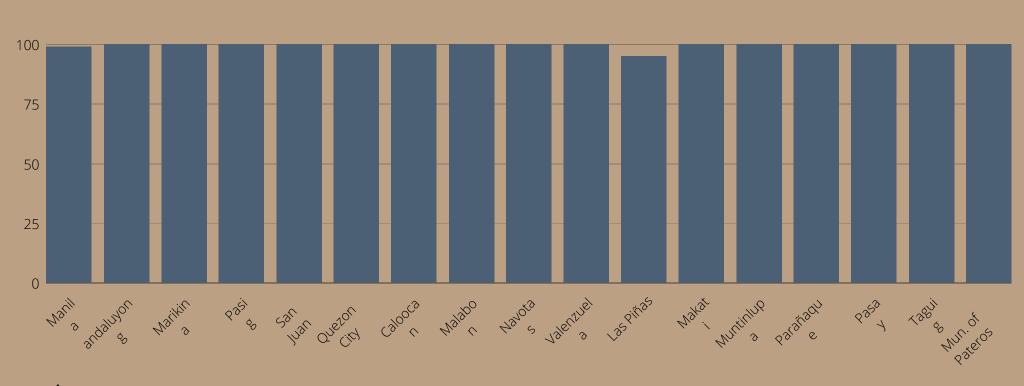
## Anti-Drug Abuse Council (ADAC) Performance Audit (Key Indicators)

- Creation/Reorganization of BADAC (With Committee On Advocacy & Committee On Operations)
- Establishment of Barangay Rehabilitation Referral Desk with Designated Bgy. Duty Officer (BDO)
- Organization of House Clusters W/ Designated House Cluster Leaders (HCL)
- Organization of Badac Auxiliary Team (BAT)
- ❖ Badac Plan of Action (BADPA)
- Allocation of Fund
- Implementation of Drug Abuse Prevention Advocacy Campaigns
- Implementation Of Drug Clearing Operations
- Implementation of Community-based Intervention For Persons Who Use Drugs (PWUDs)
- Conduct of Monthly Meetings



Key indicator 1

Creation / Reorganization of BADAC
Have Organized BADAC Composed of at Least 7
members

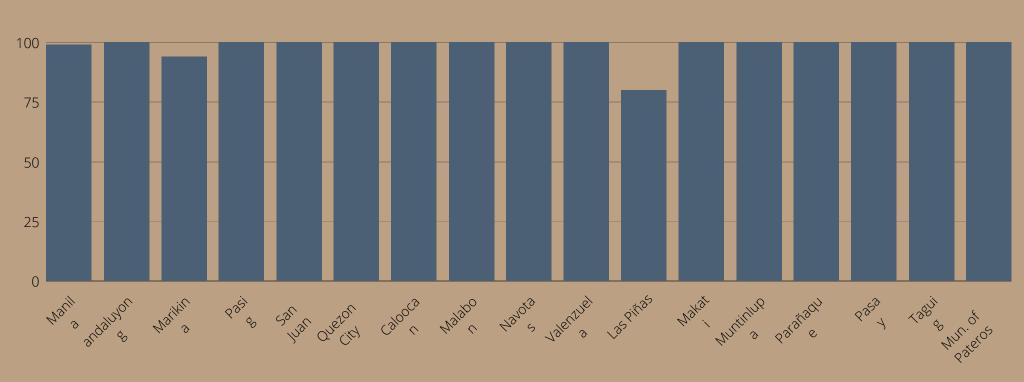


15/17 LGUs in NCR have organized BADACs of at least 7 members; and got the score of 4.00; while the City of Manila got 3.94, and the City of Las Pinas got 3.80.



Key indicator 1

Creation / Reorganization of BADAC Have Organized BADAC Committee on Operations

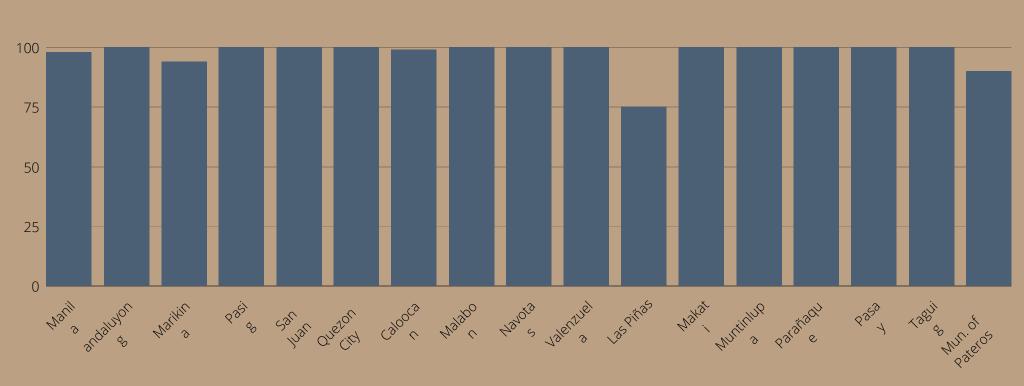


14/17 LGUs in NCR have organized BADAC Committee on Operations with perfect score of 2.00. The City of Manila got 1.97, Marikina got 1.88, and Las Pinas got 1.6.



Key indicator 1

Creation / Reorganization of BADAC Have Organized BADAC Committee on Advocay

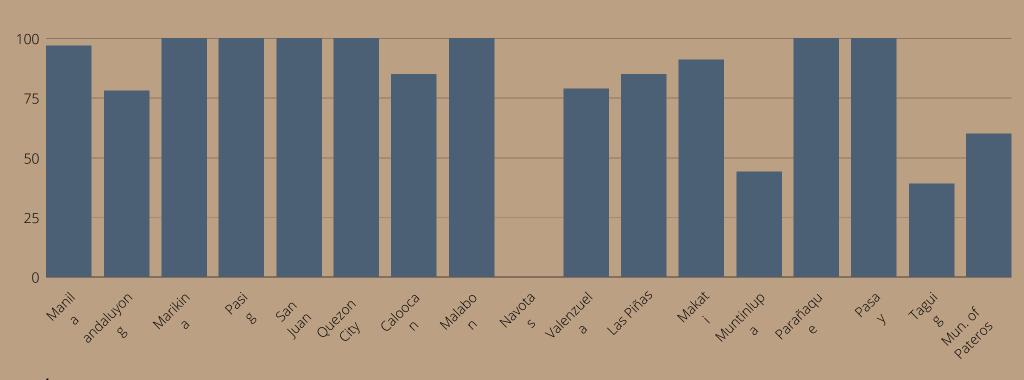


12/17 LGUs in NCR have organized BADAC Committee on Advocacy with perfect score of 2.00. The City of Caloocan got 1.98, Manila got 1.97, Marikina got 1.88, Pateros got 1.8 and Las Pinas got 1.5.



Key indicator 1

Creation / Reorganization of BADAC
Have Attended at Least 1 Training on Strenghtening
BADACs by the Punong Barangay

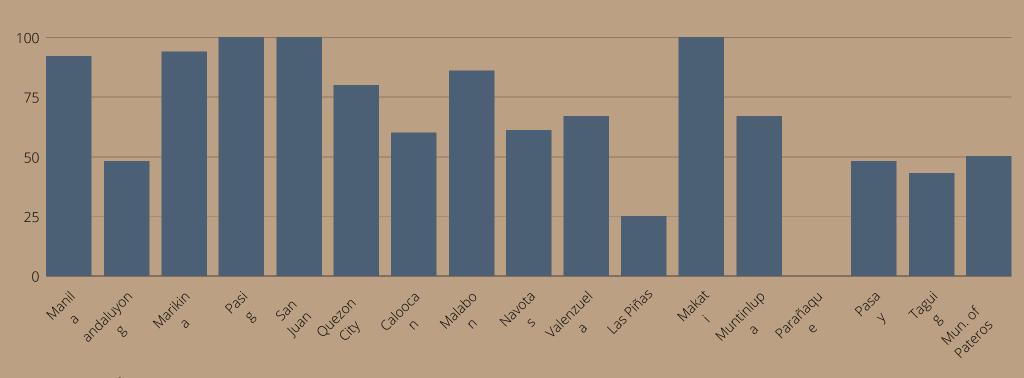


7/17 LGUs in NCR got obtained the perfect score in this indicator. These include The Cities of Marikina, Pasig, San Juan, Malabon, Paranaque, Pasay, and Quezon City.



Key indicator 1

Creation / Reorganization of BADAC
Have Conducted at Least 1 BADAC Consultative
Meeting with Stakeholders

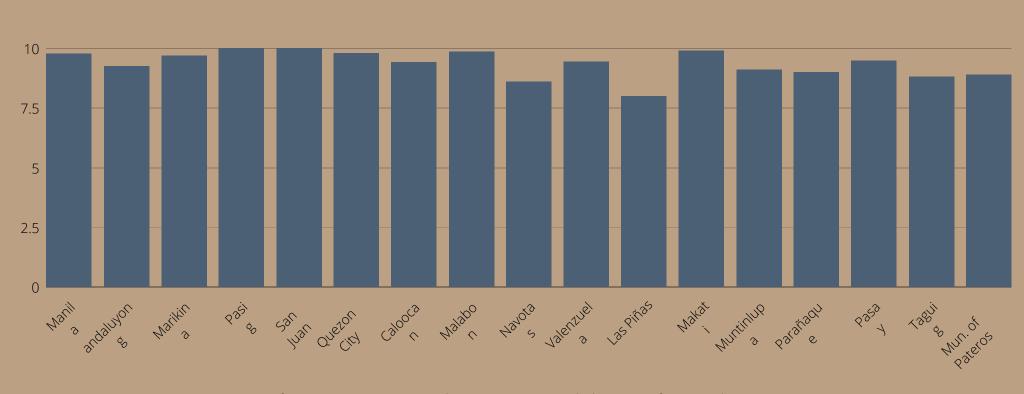


Only 3/17 LGUs in NCR were able to get the perfect score. These are Pasig City, San Juan, and Makati.



Key indicator 1

Sub-Total: Creation / Reorganization of BADAC

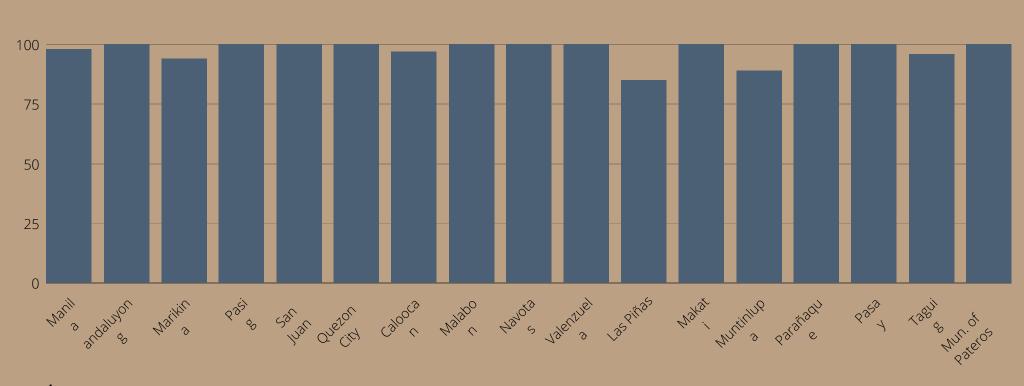


For the Sub total of the Key Indicator 1, Cities of Pasig and San Juan got the perfect score.



Key indicator 2

Establishment of Barangay Rehabilitation
Have Barangay Duty Officers (BDO) are Designated

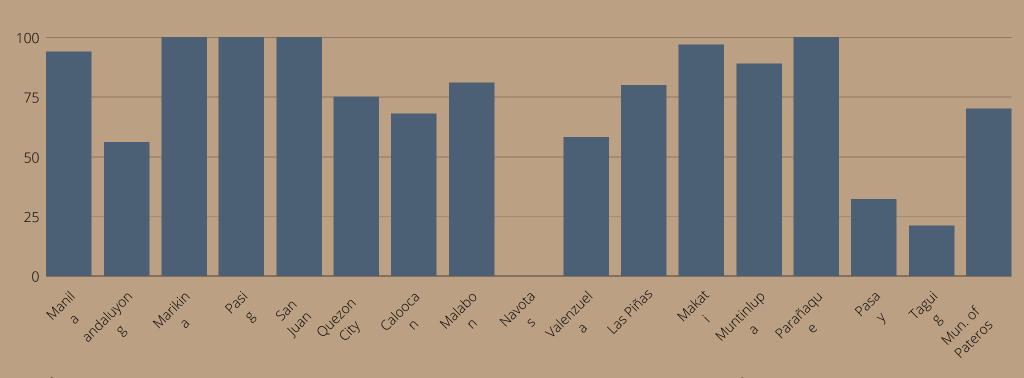


11/17 LGUs in NCR were able to get the perfect score. These include Mandaluyong, Pasig, San Juan, QC, Malabon, Navotas, Valenzuela, Makati, Paranaque, Pasay, and Pateros.



Key indicator 2

Establishment of Barangay Rehabilitation
Have attended at least 1 training for CBDRP or other
relevant trainings by BDO

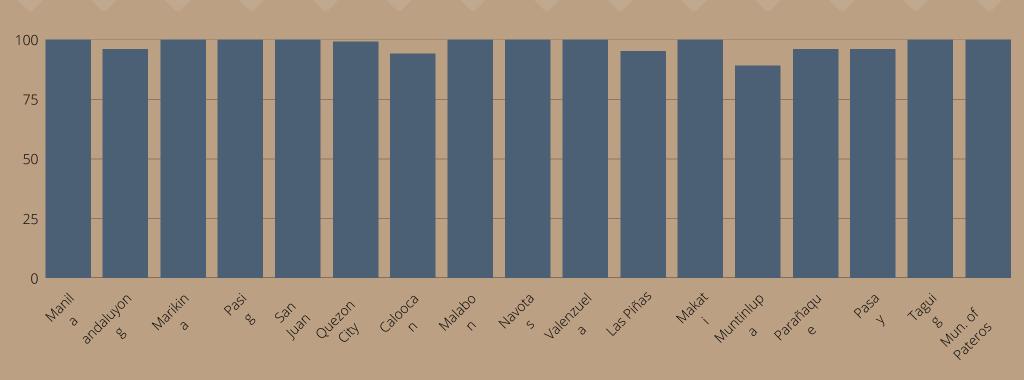


4/17 LGUs in NCR were able to get the perfect score (Marikina, Pasig, San Juan, and Paranaque)



Key indicator 2

Establishment of Barangay Rehabilitation
Have physical desk or table for its barangay rehabilitation referral desk

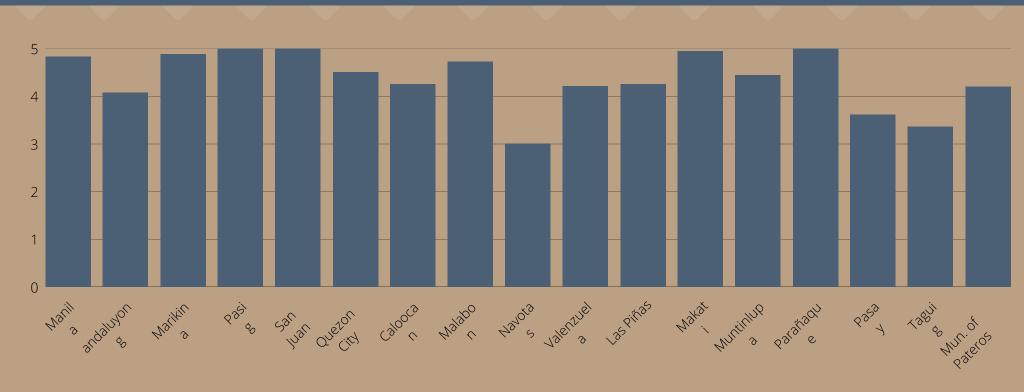


10/17 LGUs in NCR were able to satisfy the indicator. These are Marikina, Pasig, San Juan, Malabon, Navotas, Valenzuela, Makati, Paranaque, Taguig, and Pateros.



Key indicator 2

Establishment of Barangay Rehabilitation
Sub Total Score



Subtotal Score:

Only 3/17 LGUs in NCR were able to get the perfect score of 5. These are Pasig City, San Juan, and Paranaque.



Key indicator 3

Organization of House Clusters
House clusters are organized with designated
house cluster leader

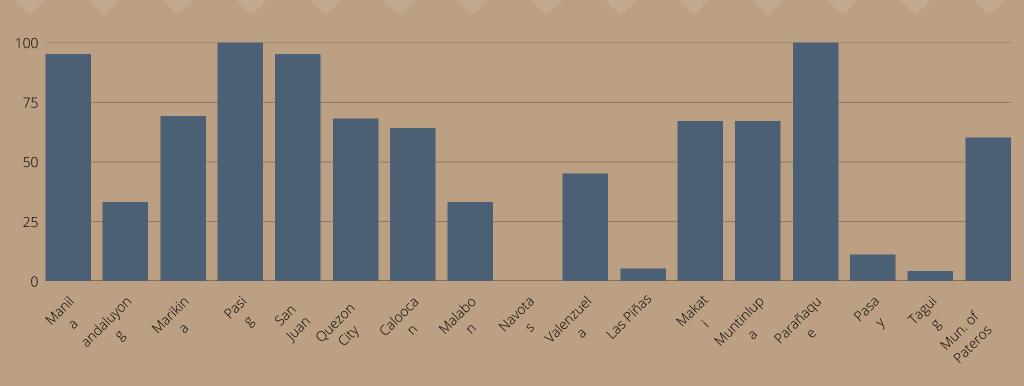


12/17 LGUs in NCR were able to get the perfect score. These are Mandaluyong, Marikina, Pasig, San Juan, Malabon, Navotas, Valenzuela, Makati, Paranaque, Pasay, Taguig, and Pateros.



Key indicator 3

Organization of House Clusters
Have conducted at least 1 relevant training for
House Cluster Leaders

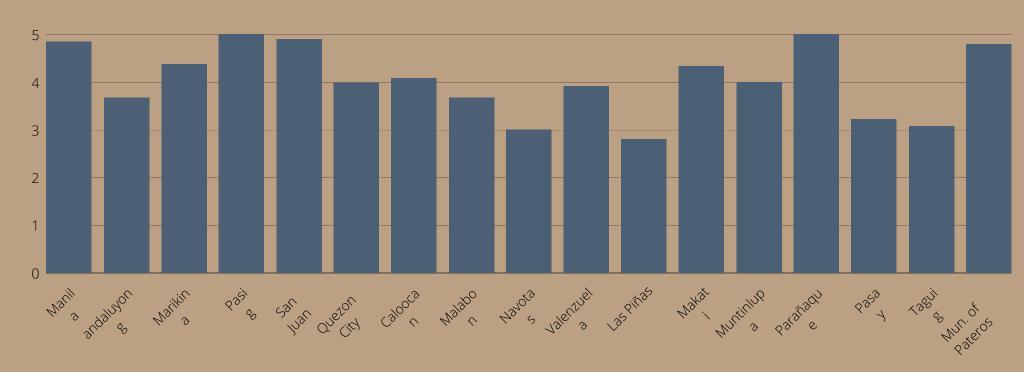


Only 2/17 LGUs in NCR (Pasig and Paranaque) were able to get the perfect score.



Key indicator 3

Organization of House Clusters with designated
Cluster Leaders
Sub Total



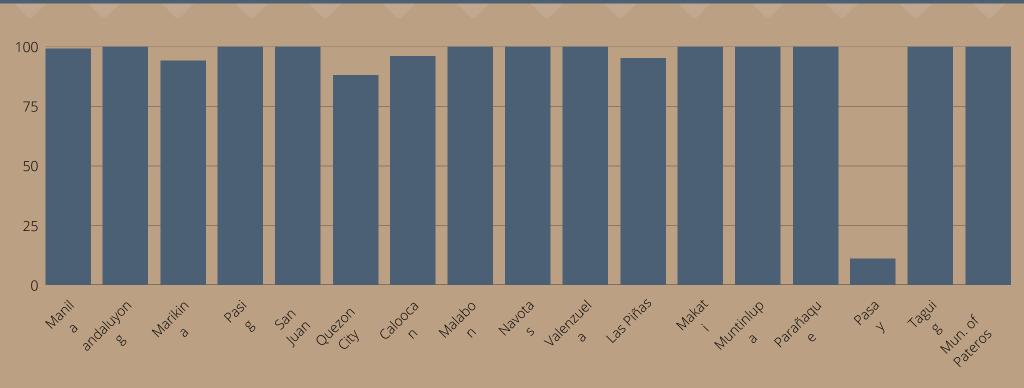
Subtotal Score:

Pasig and Paranaque were able to satisfy all the criteria under key indicator 3.



Key indicator 4

Organization of BADAC Auxiliary Team
Have organized BADAC Auxiliary Teams (BAT)

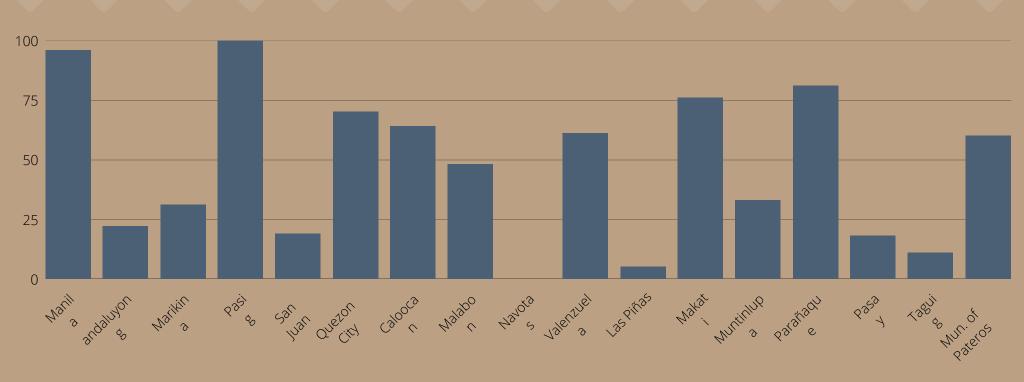


12/17 LGUs in NCR obtained the perfect score of 3. These include Mandaluyong, Pasig, San Juan, Malabon, Navotas, Valenzuela, Makati, Muntinlupa, Paranaque, Pasay, Taguig, and Pateros.



Key indicator 4

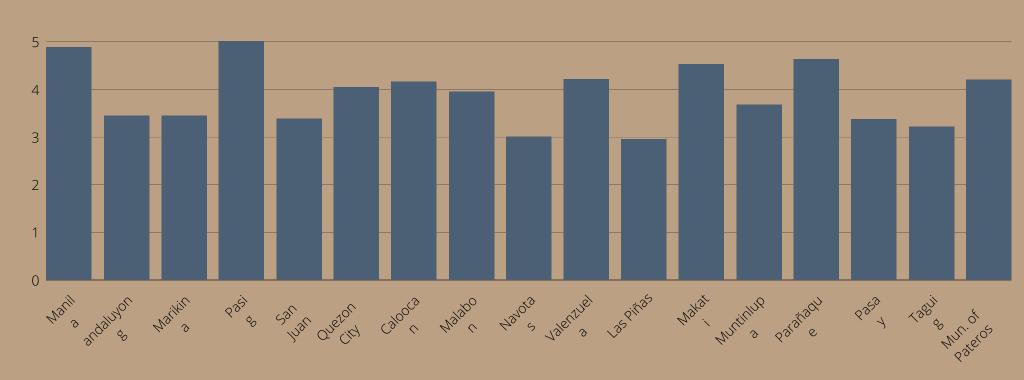
Organization of BADAC Auxiliary Team
Have conducted at least 1 relevant training for BADAC
Auxiliary Teams or BAT



Only Pasig City was able to obtain the perfect score.

Key indicator 4

Organization of BADAC Auxiliary Team (BAT)
Sub-Total

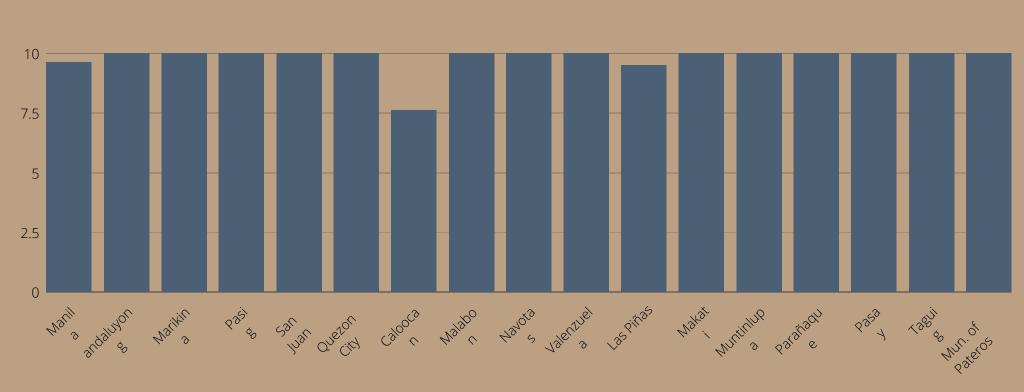


Sub total Score:
Only Pasig City got the perfect score.



Key indicator 5

BADAC Plan of Action (BADPA)

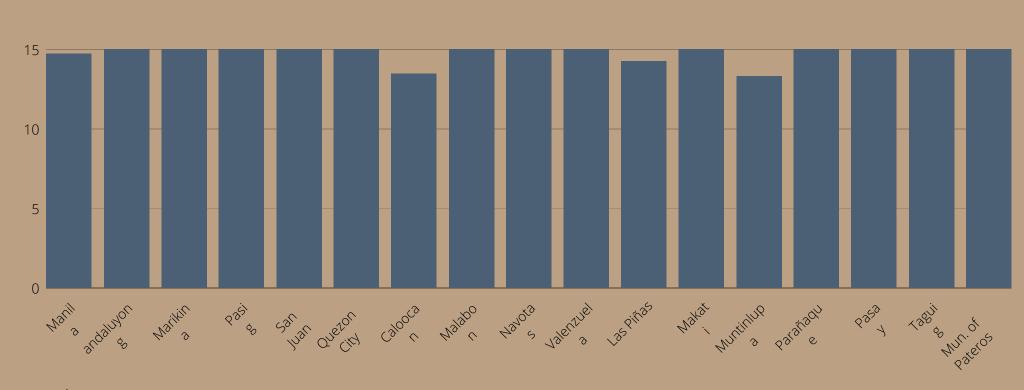


14/17 LGUs in NCR were able to get the perfect score. These are Mandaluyong City, Marikina, Pasig, San Juan, Quezon City, Malabon, Navotas, Valenzuela, Makati, Muntinlupa, Paranaque, Pasay, Taguig, and Pateros.



Key indicator 6

Allocation of fund



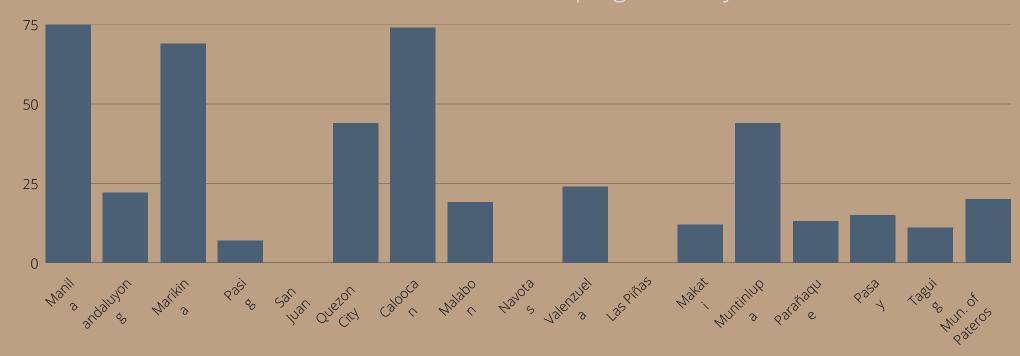
13/17 LGUs in NCR were able to get the perfect score. These are Mandaluyong, Marikina, Pasig, San Juan, Quezon City, Malabon, Navotas, Valenzuela, Makati, Paranaque, Pasay, Taguig, and Pateros.



Key indicator 7

### Implementation of Drug Abuse Prevention Advocacy Campaigns

Have Organized/co-organized at least 1 school-based IEC campaign activity

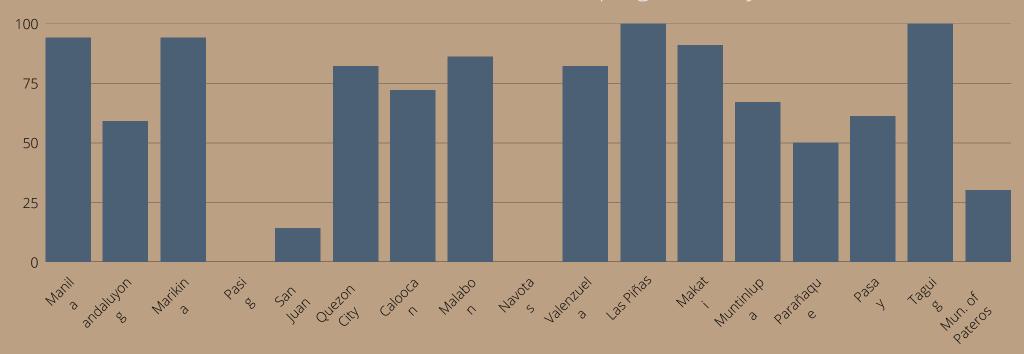


Manila got 2.98, Caloocan got 2.96, Marikina got 2.75.



### Key indicator 7 Implementation of Drug Abuse Prevention Advocacy Campaigns

Have Organized/co-organized at least 2 Community-based IEC campaign activity



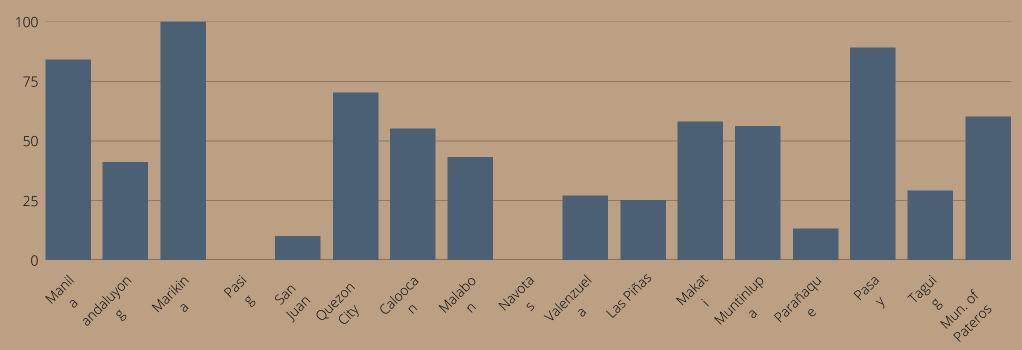
2/17 LGUs in NCR (Las Pinas and Taguig City) were able to get the perfect score.



Key indicator 7

### Implementation of Drug Abuse Prevention Advocacy Campaigns

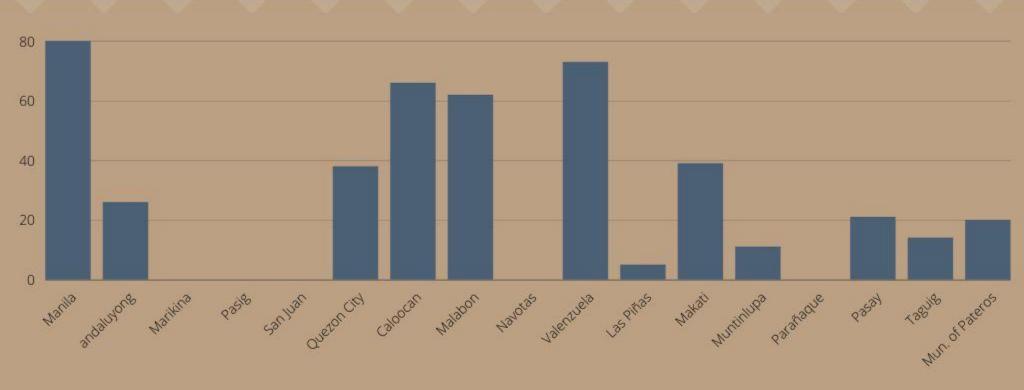
Have conducted at least 1 youth-led, school or communitybased IEC campaign activity



Marikina got 1.5, Pasay- 1.33, and Manila-1.30.



Key indicator 7 Implementation of Drug Abuse Prevention Advocacy Campaigns Have conducted at least 1 CSO led IEC campaign activity



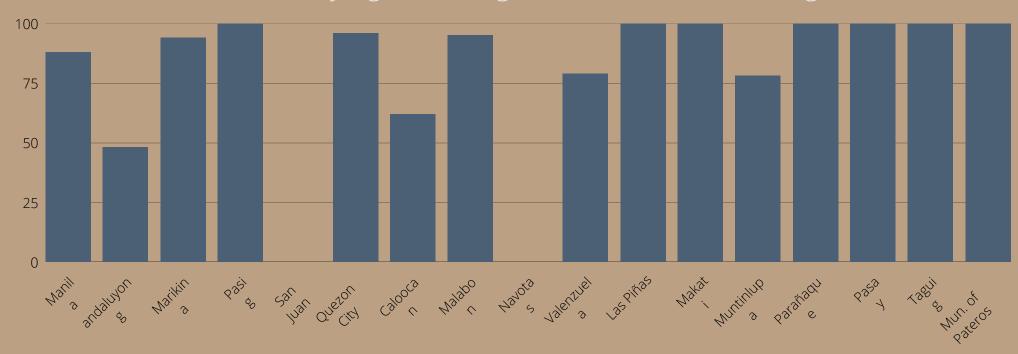
Manila got a score of 1.20, Valenzuela got 1.09, and Caloocan got 1.00



Key indicator 7

### Implementation of Drug Abuse Prevention Advocacy Campaigns

Have organized/co-organized activities in observance of Int'l Day Against Drug Abuse & Illicit Trafficking or IDADAIT



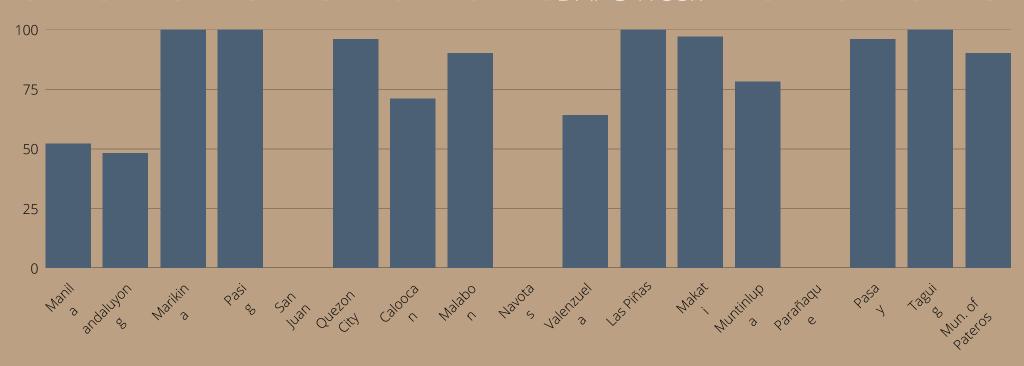
7/17 LGUs in NCR were able to get the perfect score. These are Pasig, Las Pinas, Makati, Paranaque, Pasay, Taguig, Pateros



Key indicator 7

### Implementation of Drug Abuse Prevention Advocacy Campaigns

Campaigns
Have organized/co-organized activities in observance of DAPC Week

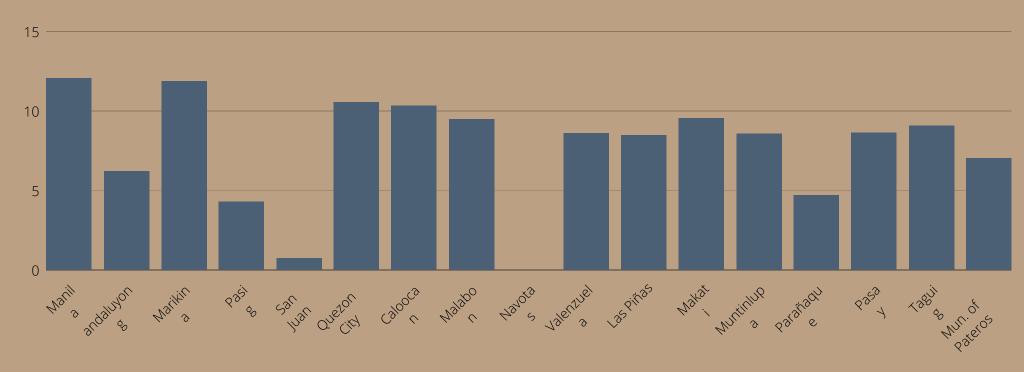


4/17 LGUs in NCR were able to get the perfect score. These are Marikina, Pasig, Las Pinas, and Taguig



Key indicator 7

Implementation of drug abuse prevention advocacy campaigns
Sub-Total

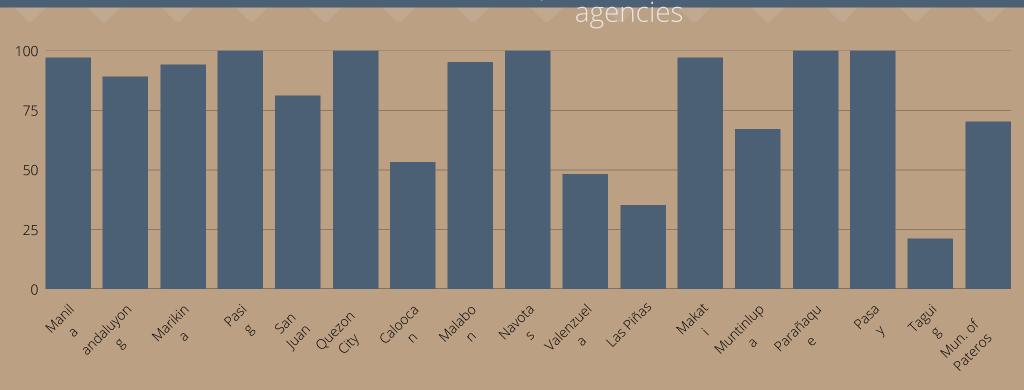


Subtotal Score: Manila- 12.06, Marikina-11.88, Quezon City- 10.53, Caloocan-10.33



Key indicator 8

**Implementation of Drug Clearing Operations**Have submitted its Annual BADAC Accomplishment and Fund Utilization Report to CADAC/MADAC and other



The cities of Pasig, Quezon City, Navotas, Paranaque, and Pasay got the highest score of 7.50.



Key indicator 8

Implementation of Drug Clearing Operations
Have submitted updated Consolidated Information Report
(CIR) to CADAC/MADAC and local PNP Unit



Cities of Marikina, Pasig, Navotas, Makati, Muntinlupa, Paranaque, and Taguig got the highest score of 3.75.



Key indicator 8

Implementation of Drug Clearing Operations
Have submitted updated summary of Consolidated
INformation Report (CIR) to CADAC/MADAC and local PNP

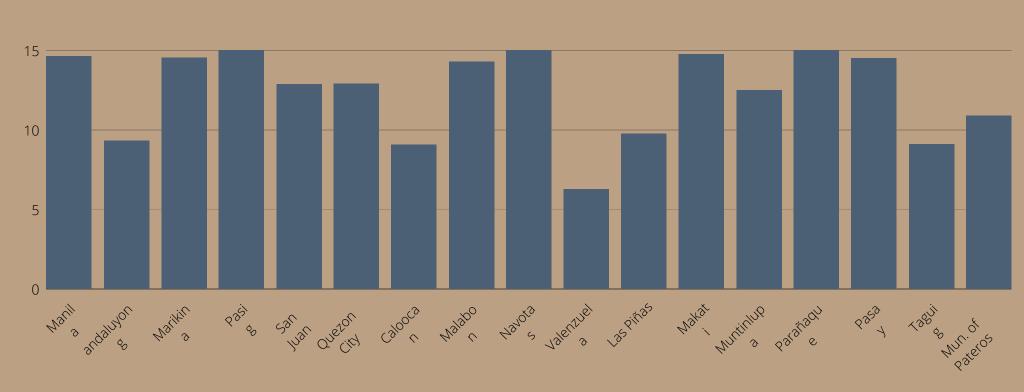


Cities of Marikina, Pasig, Navotas, Makati, Muntinlupa, Paranaque, and Taguig got the highest score of 3.75.



Key indicator 8

Implementation of drug clearing operations



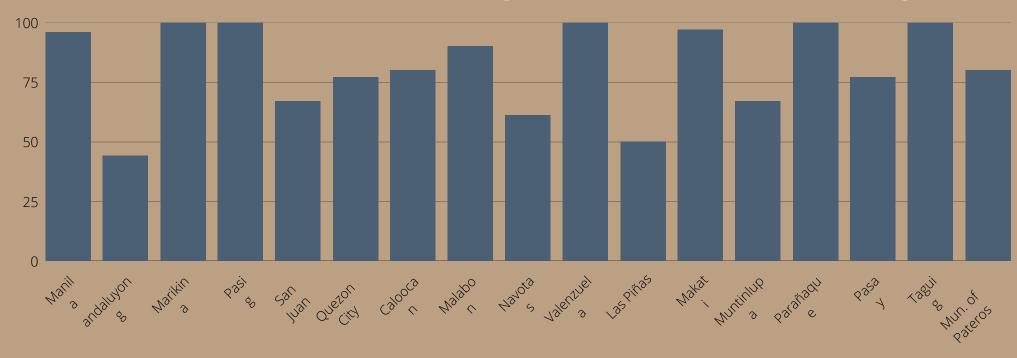
Sub total Score: Cities of Pasig, Navotas, and Paranaque got the highest score of 15.



Key indicator 9

### Implementation of Community-Based Interventions to PWUDs

Have submitted updated number of residents who surrendered through BDOs and other mandated agencies



Cities of Marikina, Pasig, Valenzuela, Paranaque and Taguig got the highest score of 3.



Key indicator 9

### Implementation of Community-Based Interventions to PWUDs

Have submitted updated number of residents who were referred to higer ADACs and other law enforcement agencies for assessment



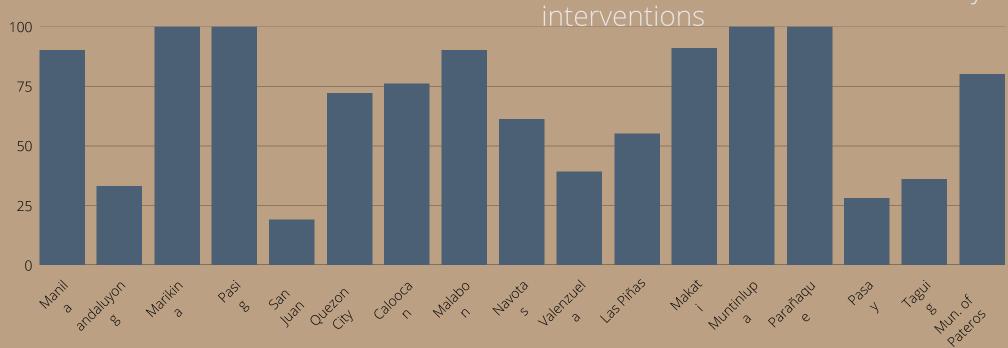
Cities of Marikina, Pasig, Muntinlupa, and Paranaque got the highest score of 3.00



Key indicator 9

### Implementation of Community-Based Interventions to PWUDs

Have submitted updated number and status of residents who were assessed and enrolled in wellness and recovery interventions



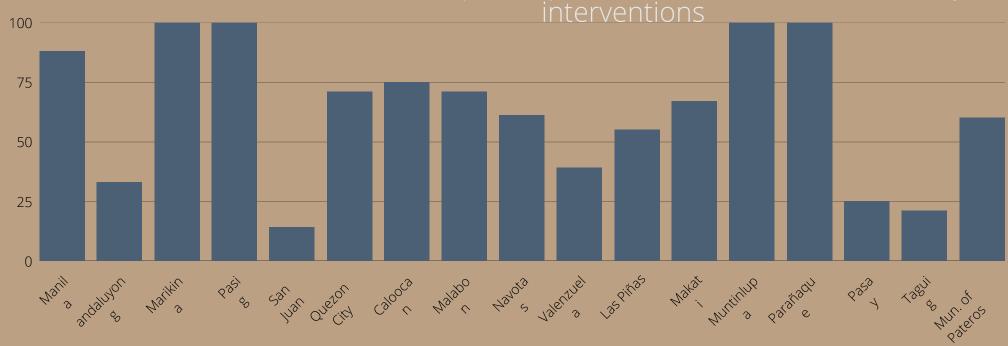
Cities of Marikina, Pasig, Muntinlupa, and Paranaque got the highest score of 2.00



Key indicator 9

### Implementation of Community-Based Interventions to PWUDs

Have submitted updated number and status of residents who have completed prescribed wellness and recovery

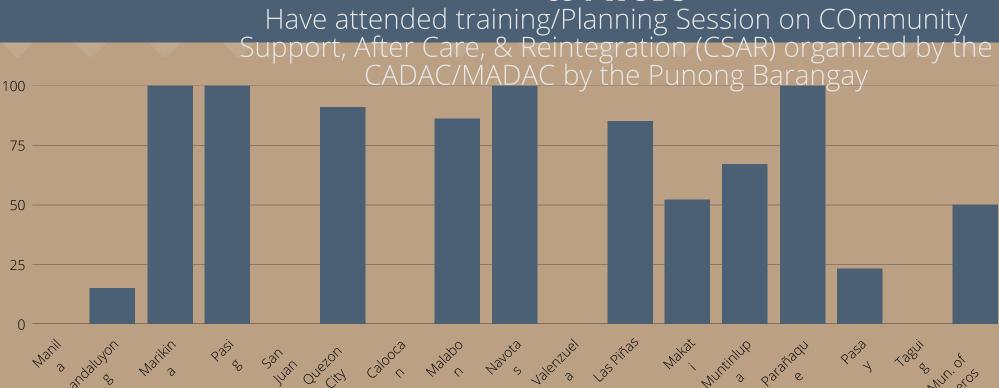


Cities of Marikina, Pasig, Muntinlupa, and Paranaque got the perfect score of 2.



Key indicator 9

Implementation of Community-Based Interventions to PWUDs



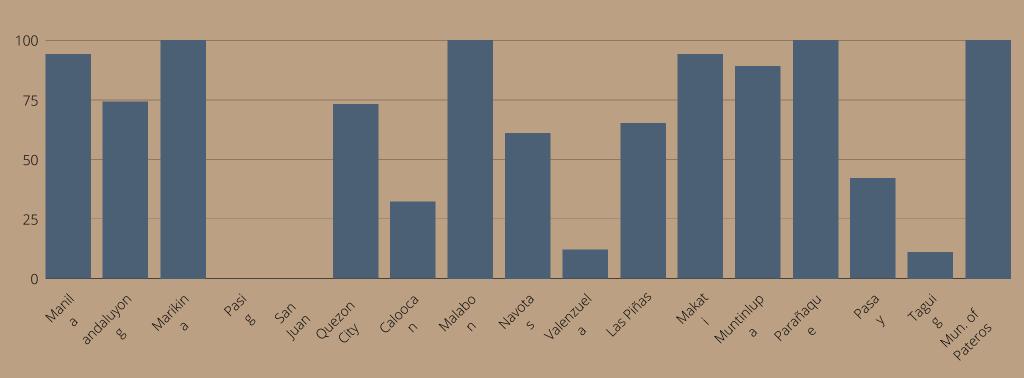
Cities of Mandaluyong, Marikina, Pasig, San Juan, Caloocan, Navotas, Valenzuela, Makati, Paranaque and Taguig got the perfect score.



Key indicator 9

Implementation of Community-Based Interventions to PWUDs

Have submitted its Barangay CSAR Plan



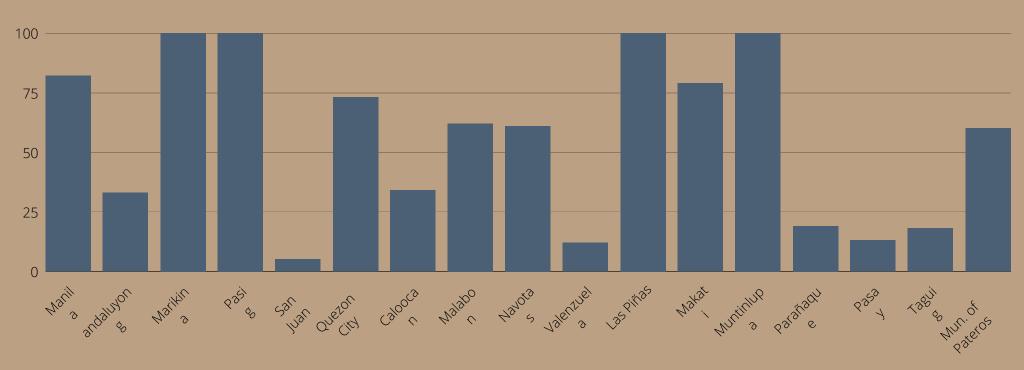
Cities of Marikina, Malabon, Paranaque and Pateros got the perfect score.



Key indicator 9

### Implementation of Community-Based Interventions to PWUDs

Have submitted updated number of residents who were enrolled in CSAR or any equivalent reintegration program



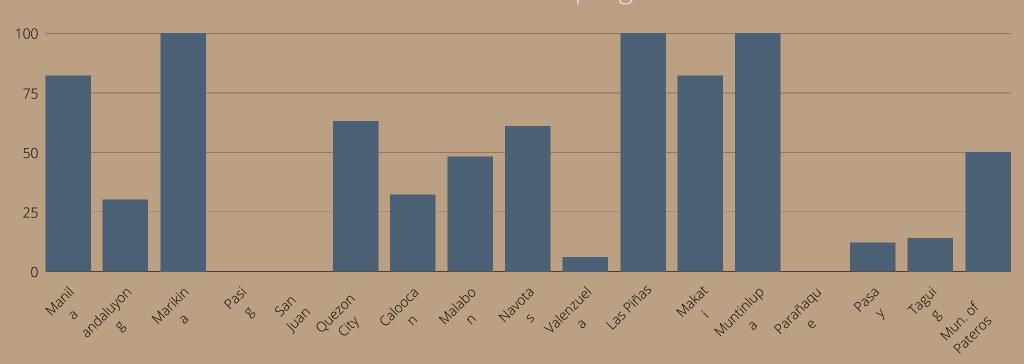
Cities of Marikina, Pasig, Las Pinas, and Muntinlupa got the perfect score.



Key indicator 9

### Implementation of Community-Based Interventions to PWUDs

Have submitted updated number of residents who have completed the CSAR or any equivalent reintegration program

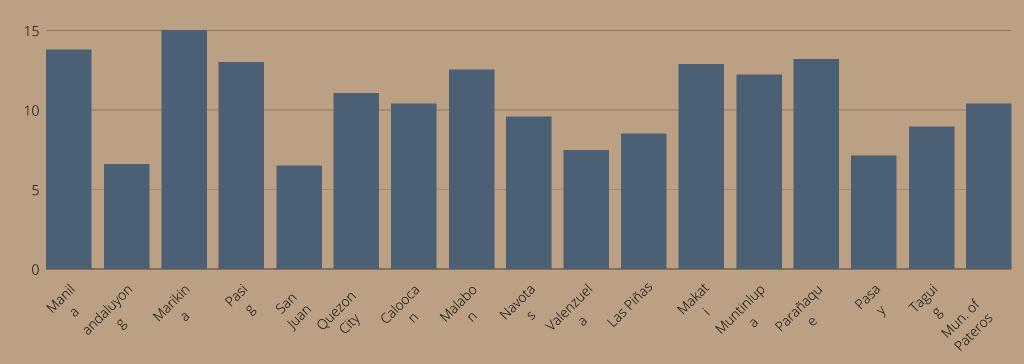


Cities of Marikina, Las Pinas, and Muntinlupa got the perfect score.



Key indicator 9 Implementation of community-based intervention for persons who use drugs (PWUDs)

Sub-Total Score



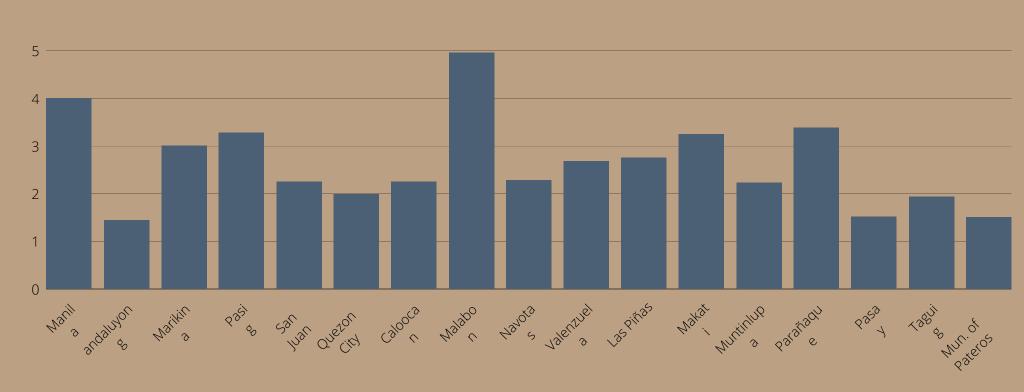
Subtotal:

Marikina got the highest score of 15, followed by Manila- 13.79, Paranaque-13.19, Pasig -13.00, Makati 12.88, Malabon-12.52, and Muntiplung- 12.22



Key indicator 10

Conduct of monthly meetings



Malabon got the highest score of 4.95, followed by the City of Manila with the score of 4.00



# High Level of Functionality:

# **Moderate Level of Functionality:**

Manila (93.18)
Marikina (91.78)
Makati (89.11)
Malabon (88.33)
Pasig (85.53)
Paranaque (84.88)

Quezon City (83.77)
Muntinlupa (80.06)
Pateros (76.88)
Pasay (76.41)
Caloocan (75.01)
Taguig (72.50)
Valenzuela (71.75)
Las Pinas (71.20)
San Juan (70.57)
Navotas (69.44)
Mandaluyong (68.97)